SPECIFICATION

Customer:	SOLOMON

Applied To:

Product Name: MIC

Model Name: KPCM-45H22P-38dB

Drawing No.: KF3.002.080

Signature of Approval

Signature of KEPO

Approved by	Checked by	Issued by	Date



Ningbo Kepo Electronics Co.,Ltd.

Address: No.25 Baoyuan Road Dongqian Lake Industrial Area Dongqian Lake, Ningbo315121, China

Tel: +86(574)88371186, 88370330 Fax: +86(574)88370329 http://www.chinaacoustic.com E-mail: Sales@kepo.com.cn

Specification		Page	2/6
		Revision No.	1.0
Model No.: KPCM-45H22P-38dB	Drawing No.	KF3.002.080	

CONTENTS

- 1. Scope
- 2. General
- 3. Electrical and Acoustic Characteristics.
- 4. Reliability Test
- 5. Measurement Block Diagram & Response curve
- 6. Dimensions

Specification		Page	3/6
NA		Revision No.	1.0
Model No. :	KPCM-45H22P-38dB	Drawing No.	KF3.002.080

1. Scope

This specification is applied to the MIC which is used all of the electrical acoustic product.

-- applications: mobile phone, PDA, notebook computer, etc. ..

2. General

2.1 Out-Diameter : Ø4.5mm
 2.2 Height : 2.2mm
 2.3 Weight : 0.1 gr.

2.4 Operating Temperature range:

-10~+45 ℃ without loss of function

2.5 Store Temperature range:

-20~+60 °C without loss of function

3. Electrical Characteristics.

Test condition : 15 ~ 35 °C, 25% ~ 85% RH, 860~1060 mbar

NO.	Items	Specifications
1	Rated Voltage	3.0V
2	Operating Voltage	1.5V~10V
3	Sensitivity	-38± 2dB at 1KHz(0dB=1V/Pa)
4	Current Consumption	0.5mA Max
5	Frequency	100~16,000Hz
6	S/N Ratio	≥60dB
7	Sensitivity Reduction	within-3dB at 1.5V
8	Directivity	Omnidirectional
9	Testing Condition	1000Hz, Vs=2.0V, RL=2.2K Ω
10	Shell Material/Color	AL/Silver
Note:		

Specification		Page	4/6
· · · · · ·		Revision No.	1.0
Model No. :	KPCM-45H22P-38dB	Drawing No.	KF3.002.080

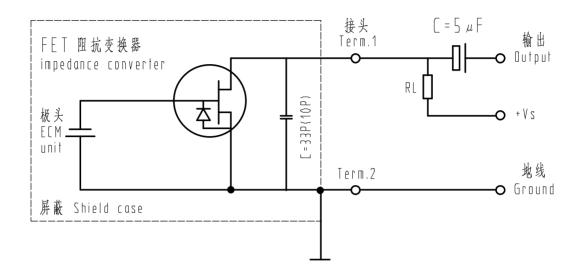
4. Reliability Test

After test(1~7item), the MIC sensitivity to be within +/-3dB from initial sensitivity.

	Item	Specification
1	High Temperature Test	After being placed in a chamber with +70±3 ℃ for 48hours and then being placed in natural condition for 1 hour
2	Low Temperature Test	After being placed in a chamber with -20±3 °C for 48 hours and then being placed in natural condition for 1 hour
3	Humidity Test	To be no interference in operation after storage test at temperature 60+/-2°C and relative humidity (93 \pm 3%) for 48 hours. the sensitivity to be within +/-3dB from initial sensitivity. the test is performed at temperature 20 °C after operation for 6 hours.
4	Thermal Shock Test	After being placed in a chamber at +55 °C for 1 hour, then receiver shall be placed in a chamber at -20 °C for 1 hour(1 cycle is the below diagram). After 5above cycles, receiver shall be measured after being placed in natural condition for 1 hour.
5	Vibration Test	To be no interference in operation after vibration of full amplitude 2mm for 30minutes at five axis
6	Drop Test	To be no interference in operation after dropped to concrete floor each time from 1 meter height of five directions in state of packing
7	Collision Test	After collided with the acceleration 100+/-10m/s, at the vertical & horizontal directions for 1000+/-10 times, at the state of packing. Change of sensitivity within +/-3dB from initial.
8		

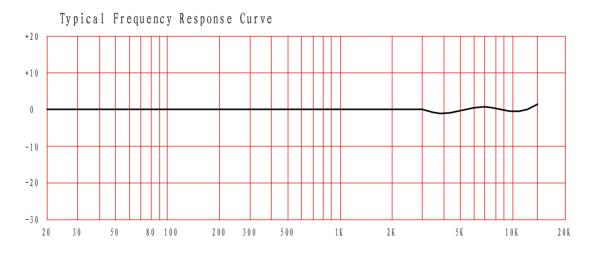
Specification		Page	5/6
	•	Revision No.	1.0
Model No. :	KPCM-45H22P-38dB	Drawing No.	KF3.002.080

5.**Measurement Circuit** (Test Condition VS=2.0V RI=2.2K Ω Ta=20°C R.H=65%)



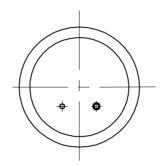
Typical Frequency Response CU+rve

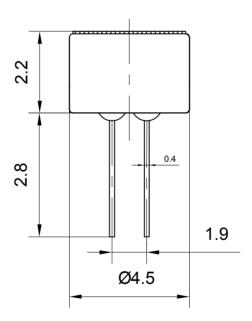
Frequency Response



Specification		Page	6/6
'		Revision No.	1.0
Model No. :	KPCM-45H22P-38dB	Drawing No.	KF3.002.080

7. Dimensions





FIRST ANGLE PROJECTION

Term.1 C

UNIT : mm Tolerance : ± 0.2